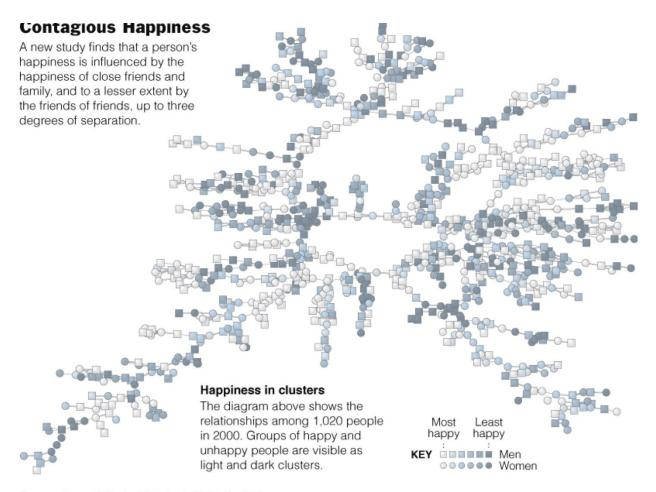
# Capturing the Full Impact of the CSC

Dan Cooper
Director of Research
MPC

# Relationships Matter



### Relationships Matter

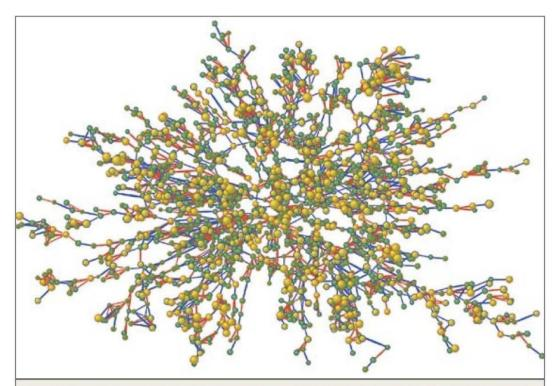
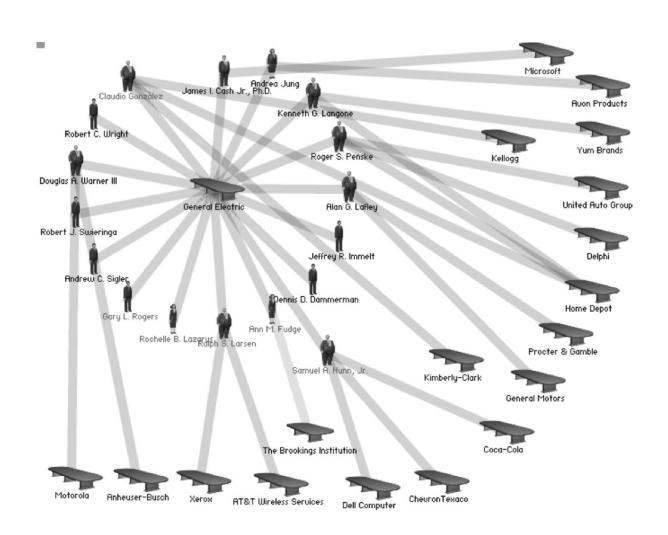


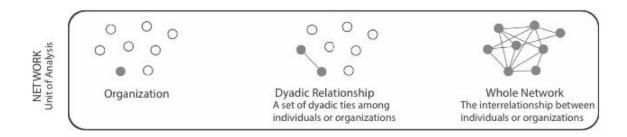
Figure 1. Largest Connected Subcomponent of the Social Network in the Framingham Heart Study in the Year 2000. Each circle (node) represents one person in the data set. There are 2200 persons in this subcomponent of the social network. Circles with red borders denote women and circles with blue borders denote men. The interior color of the circles indicates the person's obesity status: yellow denotes an obese person (body-mass index, >30) and green denotes a nonobese person. The size of each circle is proportional to the person's body-mass index. The colors of the ties between the nodes indicate the relationship between them: purple denotes a friendship or marital tie and orange denotes a familial tie.

#### **Power of Networks**



### Types of Networks

#### Organizational Networks



"Only by examining the whole network can we understand such issues as how networks evolve ... and ultimately how collective outcomes might be generated"

(Provan et al., p. 480)

Provan, K. G., Fish, A., & Sydow, J. (2007). Interorganizational networks at the network level: A review of the empirical literature on whole networks. *Journal of Management*, 33(3), 479.

#### The Sum is Greater Than its Parts

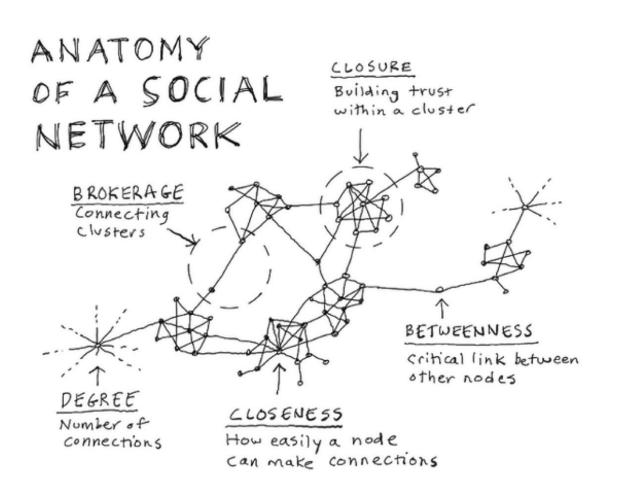


#### The Sum is Greater Than its Parts

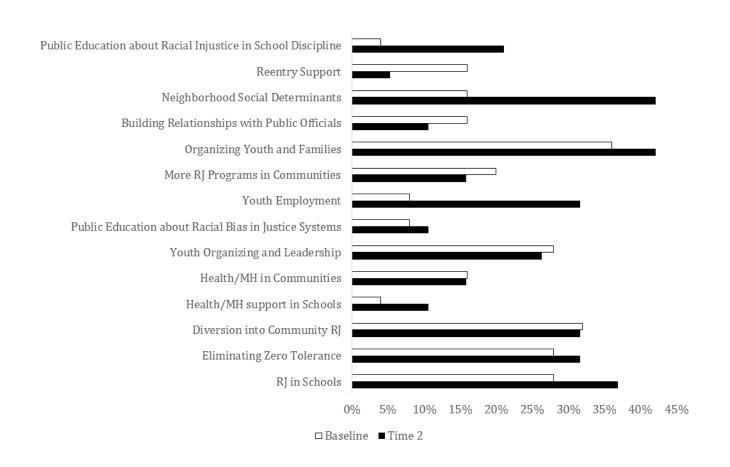


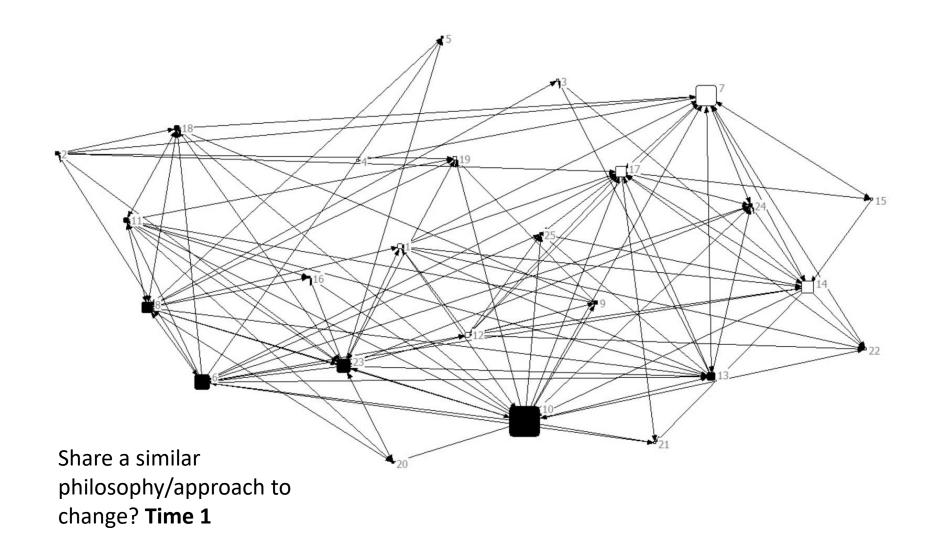
Building a Movement

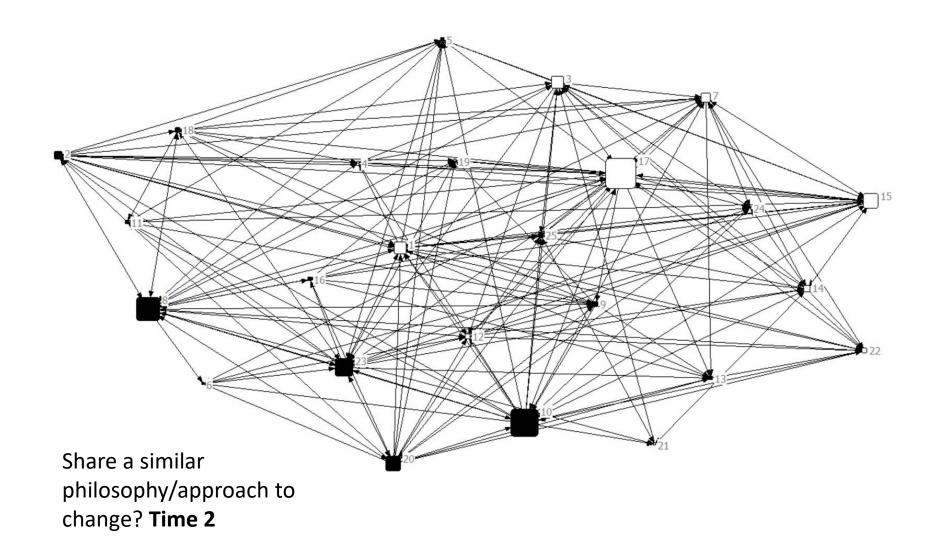
### Ways of Measuring a Network



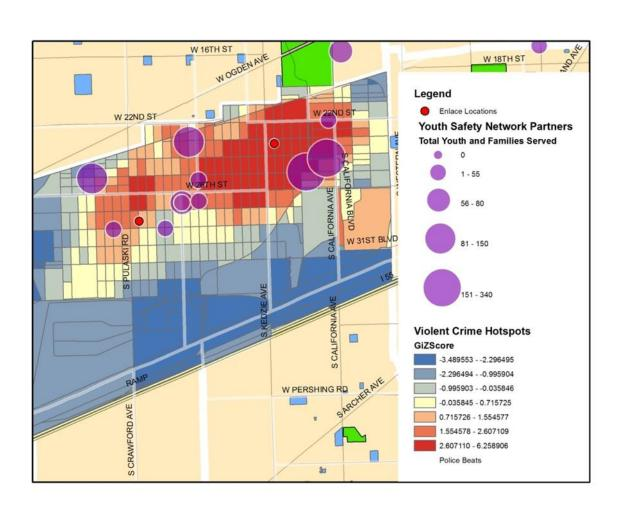
	Work together in any way				Engage in impactful work						Share a similar approach/philosophy to dismantling punitive school and/or justice systems					This is my organization
	1 2	3	4	5 Not Applicable	1	2	3	4	5	Not Applicable	1 2	:	3 4	5	Not Applicable	X
Adler School IPSSJ	00	0	0 (	0	0	0	0	0	0	0	00	) (		) (	0	0
Alliance of the Southeast	00	0	0 (	0	0	$\circ$	$\circ$	0	0	0	00	) (		) (	0	0
Alternatives, Inc.	00	0	0	0	0	0	$\circ$	0	0	0	00	) (		) (	0	0
Austin Coming Together	00	0	0 (	0	0	0	$\circ$	0	0	0	00	) (		) (	0	0
Blocks Together	00	0	0 (		0	0	$\circ$	$\circ$	0	0	00	) (		) (		0
Chicago Lawyer's Committee for Human Rights	00	0	0	0	0	0	0	0	0	$\circ$	00	) (			0	0
Community Justice for Youth institute	00	0	0	0	0	0	0	0	0	0	0.0	) (			0	0
Community Organizing and Family ssues (COFI)	00	0	0	0	0	0	0	0	0	0	00	) (		) (	0	0
Communities United (formerly Albany Park Neighborhood Council)	00	0	0	0	0	0	0	0	0	$\circ$	00	) (			0	0
	1 2			5 Not Applicable	1	2	3	4	5	Not Applicable	1 2	:	3 4	5	Not Applicable	X
Community Renewal Society	00	0	0	0	0	0	$\circ$	0	0	0	00	) (		) (	0	0
Enlace Chicago	00	0	0 (		0	0	$\circ$	$\circ$	0	0	00	) (	) (	) (		0
Ilinois Balanced and Restorative Justice (IBARJ)	00	0	0 (	0	0	0	$\circ$	0	0	$\circ$	00	) (		) (	) 0	0
Kenwood Oakland Community Organization (KOCO)	00	0	0 (	0	0	0	$\circ$	0	0	$\circ$	00	) (			) 0	0
awndale Christian Legal Center	00	0	0 (	0	0	$\circ$	0	0	0	0	00				0	0
Logan Square Neighborhood Association	00	0	0	0	0	0	0	0	0	0	00	) (			0	0
Mansfield Institute for Justice and Transformation (Roosevelt Jniversity)	00	0	0 (	0	0	0	0	0	0	0	00	) (			0	0
Nehemiah Trinity Rising	00	0	0	0	0	0	0	0	0	0	00	) (			0	0
ONE Northside	00	0	0 (	0	0	0	0	0	0	0	00				0	0
	1 2	3	4	5 Not Applicable	1	2	3	4	5	Not Applicable	1 2	:	3 4	5	Not Applicable	X



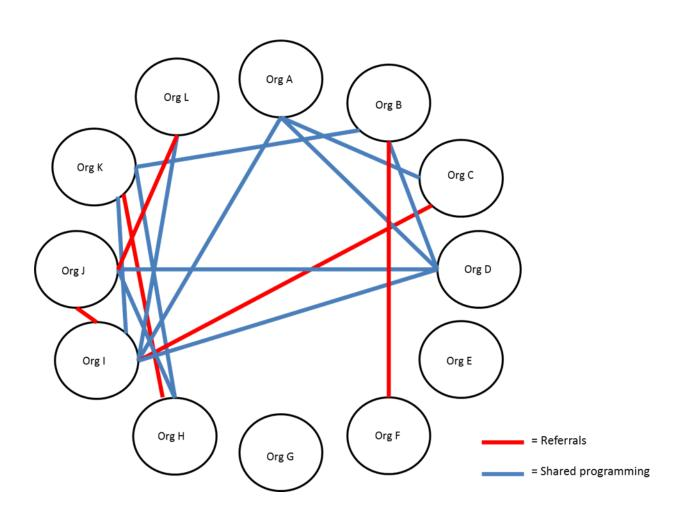




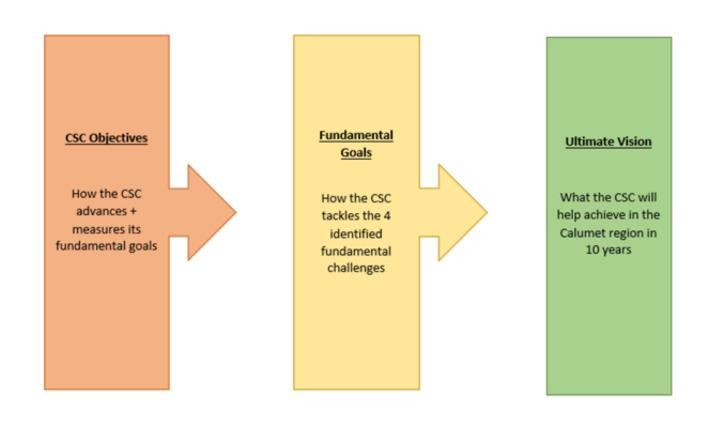
# **Evaluating Collaboration: Little Village**



# **Evaluating Collaboration: Little Village**



# Capturing the Impact of the CSC



### Capturing the Impact of the CSC

